

EQUILIBRIUM: Jurnal Ekonomi Syariah Volume 10, Number 1, 2022, 199 - 224 P-ISSN: 2355-0228, E-ISSN: 2502-8316

http://journal.iainkudus.ac.id/index.php/equilibrium http://dx.doi.org/10.21043/equilibrium.v10i1.15901

# Islamic Commercial Bank Customer Loyalty with Customer Satisfaction as An Intervening Variable

Rokhmat Subagiyo<sup>1</sup>, Burhan Djamaluddin<sup>2</sup>, Muhamad Ahsan<sup>3</sup>, Husnul Haq<sup>4</sup>

#### Abstract

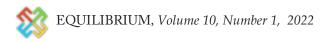
This study sought to examine and evaluate the elements that affect customer loyalty in Islamic commercial Banks, using a quantitative associative method and intervened by customer satisfaction variable. The distribution of survey questions was utilized to collect data. SEM PLS ver.3 Software is used to process and analyze the data. According to the findings, customer loyalty was influenced by brand equity and customer satisfaction. However, customer loyalty was not influencing customers among ICBs. Theoretically, this study implies that banking awards and client pride make it easier for consumers and potential customers to learn about the quality of ICBs' products and services and trust them. It indicates that the public believes the services offered by ICBs to be of average quality, falling short of excellence. Therefore, ICBs must increase banking awards and client pride to make it easier for clients and prospective consumers to recognize and trust the quality and services.

**Keywords**: Brand Equity; Customer Value; Customer Satisfaction; Customer Loyalty; and Islamic Commercial Banks.

## **INTRODUCTION**

Customer loyalty is a critical measurement element for Islamic banks to maintain their existence in the banking industry. Having loyal customers can

International Islamic University Malaysia Kuala Lumpur, Malaysia Email: rokhmatsubagyo@uinsatu.ac.id



<sup>&</sup>lt;sup>1</sup> Universitas Islam Negeri (UIN) Sayyid Ali Rahmatullah Tulungagung, Indonesia

<sup>&</sup>lt;sup>2</sup> Universitas Islam Negeri (UIN) Sunan Ampel Surabaya, Indonesia

<sup>&</sup>lt;sup>3</sup> Universitas Islam Negeri (UIN) Sunan Ampel Surabaya, Indonesia

certainly increase the volume of financial transactions. High customer loyalty can improve the performance of Islamic banks so that their activities can continue and develop in the long term. Customer loyalty strongly affects banking performance (Rachmawati *et al.*, 2017; Fitriasari *et al.*, 2018); the higher the customer loyalty to a bank, the higher the bank's performance. Thus, increasing customer loyalty is expected to improve the performance of Islamic banks and the prospects of Islamic banking in the future.

To date, several research findings on customer loyalty in Islamic banks show that customer loyalty is influenced by several variables, such as customer satisfaction (Sunaryo, 2013; Amin et al., 2013; Sayani, 2015; Amin, 2016; Abror et al., 2019; Nguyen et al., 2020), customer value (Afiff & Astuti, 2013; Kurniati et al., 2015), and brand equity in the form of brand awareness, brand perceived quality, and brand associations (Abdullah et al., 2018; Winanda et al., 2021). Other research results also show that customer value affects customer loyalty through customer satisfaction (Hasnelly & Yusuf, 2012; Kusumawati & Rahayu, 2020); brand equity influences customer loyalty via the intervening variable of customer happiness (Budiarti et al., 2013; Kurniawan & Sumardi, 2018; Amoako, 2019). However, brand equity does not affect customer loyalty through customer value as an intervening variable (Sondakh, 2014). The results of previous studies have corroborated the results of a survey conducted by the banking magazine, Infobank and Marketing Research Indonesia (MRI), that the top brands (research for 2018-2019) in ICBs at the head offices, namely Bank Negara Indonesia Syariah (BNI Syariah), Bank Muamalat Indonesia (BMI), Bank Rakyat Indonesia Syariah (BRI Syariah), and Bank Syariah Mandiri (BSM) affect customer satisfaction and have an impact on increasing customer loyalty (Budiawati, 2019). However, the survey findings from the ICBs' head offices contradict the results of customer research (Rizma, 2019; Yulia, 2019; Ilunsari, 2019; Christawati, 2020) by showing that top brands do not affect loyalty. The previous studies presented above still examine the effect of brand equity with the indicators of loyalty, awareness, an impression of quality, and associations with customer loyalty. Brand assets as part of brand equity have not yet been tested for their effect on customer loyalty.

Customer loyalty is related to the bank's business performance (Rachmawati *et al.*, 2017; Rashid *et al.*, 2020; Albaity & Rahman, 2021). Maintaining customer



loyalty through brands positively affects the development of Islamic banks, which can be seen in the emotional relationship between customers and Islamic banks. Customers loyal to certain bank brands find it difficult to switch their loyalty to competing banks (Oliver, 2014) despite competing banks providing the same products and services. Therefore, the stronger the brand equity of a bank's products and services, the stronger its appeal so that customers remain loyal to using available financial transactions (Sriyani, 2019). The effects of using products and transactions that are available continuously must be maintained to maintain customer loyalty which in turn can provide competitive advantages for Islamic banking in the future (Alafeef, 2020).

The purpose of this study was to test and prove whether brand equity, together with other dimensions of brand assets, affects customer loyalty to Islamic Commercial Banks. The authors hoped to provide contributions in the form of a new perspective on Islamic banking regarding how brand equity affects customer loyalty. Another dimension of brand assets in this study is the top brand award from Infobank, SWA, and other survey institutions, which can be special excellence in the Islamic bank customers' sight.

### LITERATURE REVIEW

## **Customer Loyalty**

Customer loyalty is a reflection of the customer's feelings towards a particular object, like a particular brand, product, or service outlet (Istikomah & Mulazid, 2018). There is much literature on customer loyalty that relates to brand loyalty. According to Tjiptono (2014), customer loyalty is a reflection of a psychological commitment to a particular brand, while the behavior of customers, namely using products and services repeatedly, is solely related to the use of the same particular brand repeatedly (can be due to the availability, price, and others). Customer loyalty can be measured by their actions in regular repeat purchases, buying products and services across lines, referring to others, and showing immunity to the pull of competitors (Mutmainnah, 2018).

Brand equity, customer value, and customer satisfaction are several elements that influence consumer loyalty. Brand equity impacts customer loyalty

(Ramadhian *et al.*, 2018; Sriyani, 2019). It is consistent with the theory, which states that consumers who are loyal to a certain brand tend to depend on that brand and will repurchase the same product even though there are other alternative products (Rangkuti, 2012). An earlier study confirmed the importance of Islamic banks' brand equity in influencing customer loyalty (Bojei & Hoo, 2012; Abdullah *et al.*, 2018; Andhika, 2021). However, there is also a contradiction: there was research proving customer loyalty is not affected by brand equity (Chen & Myagmarsuren, 2011; Ramaseshan *et al.*, 2013; Liu *et al.*, 2016; Aspizain, 2016). Strong brand equity will maintain and increase the level of customer loyalty (Makanyeza & Chikazhe, 2017; Aramburu & Pescador, 2019).

In addition, customer loyalty is influenced by brand equity and intervened in customer satisfaction (Amoako, 2019). This study strengthens the results of a study (Andreani *et al.*, 2012; Budiarti *et al.*, 2013; Andhika, 2021) which proved that customer loyalty is affected by brand equity through customer satisfaction.

The effect of brand equity on customer satisfaction and its impact on customer loyalty (Elsamen, 2015). Elsamen (2015) found strengthens the theoretical study that states that customer value is directly correlated to customer loyalty (Sari & Marlien, 2019). These findings strengthen the opinion of Tjiptono (2014), who stated that customers would use the bank's goods and services more often if its brand equity is high. The following hypotheses were developed based on findings from past empirical studies:

- H1: Customer loyalty is significantly influenced by determinants of brand equity.
- H2: Customer loyalty is significantly influenced by determinants of brand equity, where customer satisfaction serves as the intervening variable.
- H3: Customer loyalty is significantly influenced by determinants of brand equity, where customer value serves as the intervening variable.

Based on H1, H2, and H3, an idea arose to develop a new hypothesis. Brand equity affects loyalty where customer value and satisfaction act as intervening variables. Until now, no theoretical and empirical studies that examine four variables directly are found; there are only studies that discuss them partially,



such as those stating that customer value is affected by brand equity significant (Subagiyo & Adlan, 2018; Rita & Kumayas, 2020) and customer satisfaction acts as an intervening variable between customer value and customer loyalty (Afiff & Astuti, 2013; Elsamen, 2015). Based on these empirical studies, this research tried to develop a new hypothesis (H4) as follows:

H4: Customer loyalty is significantly influenced by determinants of brand equity where Customer Value and Customer Satisfaction serve as intervening variables.

Banks can increase customer value by providing high-quality products and services to differentiate them from competing banks. Customer value influences customer loyalty significantly (Hasnelly & Yusuf, 2012; Fathima & Muthumani, 2015; Kusumawati & Rahayu, 2020). The results of these studies are reinforced by findings that prove that customer value affects banking customer loyalty (Fitri *et al.*, 2019).

Other empirical evidence is the relationship between customer value and customer loyalty in Indonesian Islamic banks, where customer pleasure functions as an intervening variable are examined (Afiff & Astuti, 2013; Triono *et al.*, 2020). These findings corroborate previous empirical findings (Seiler *et al.*, 2013; Indana, 2020). However, other findings proved the opposite; specifically, customer value does not significantly affect customer loyalty when satisfaction serves as an intervening variable (Suliyanto, 2013). These contradictory findings attracted the interest of researchers to re-examine whether or not customer value affects customer loyalty via customer satisfaction.

Customer satisfaction is a factor that influences customer loyalty. Customer loyalty increases in proportion to the level of customer satisfaction (Sayani, 2015; Pasha & Waleed, 2016). The results of customer evaluation after making banking transactions that are in accordance with customer expectations will form customer satisfaction. Satisfied customers will choose and reuse products and services at Islamic banks in the future, thus becoming loyal (Kotler & Keller, 2016; Özkan *et al.*, 2019; Manik, 2019).

The results of previous studies explained that satisfied customers tend to reuse these products and services, thus forming customer loyalty Mohsin (Butt & Aftab, 2013; Elmontaser & Alhabshi, 2016; Zameer *et al.*, 2019; Albari & Kartikasari, 2019). The results of this study follow other studies which prove that customer loyalty is significantly influenced by customer satisfaction (Sunaryo, 2013; Kurniati *et al.*, 2015; Kashif *et al.*, 2016; Rahman, 2017; Aisyah, 2018; Asnawi *et al.*, 2019; Fauzi & Suryani, 2019; Rahim *et al.*, 2020). Satisfaction alone is insufficient and must be increased into loyalty (Abd Ghani *et al.*, 2017; Alshurideh *et al.*, 2017), thus affecting the performance of Islamic banking. The results of these previous studies indicated that if the level of customer satisfaction is low, customers tend to be disloyal; conversely, if customer satisfaction is high, customer loyalty tends to be high too. From theoretical and empirical research findings, hypotheses were created:

H5: Customer loyalty is significantly influenced by customer value

H6: Customer loyalty is significantly influenced by customer value, where customer satisfaction acts as an intervening variable.

H7: Customer loyalty is significantly influenced by customer satisfaction.

#### **Customer Satisfaction**

Customer satisfaction is a characteristic of customers who feel surprised by their expectations (Kotler & Keller, 2012; Fitria *et al.*, 2019). This definition is in line according to Hidayat *et al.*, (2015), who stated that customer satisfaction is a comparison between expectation and performance. The fulfillment of the desires and needs of customers can have a positive impact on Islamic banking. If customers are satisfied with a product and service they receive, they will always use banking products and services repeatedly. Thus, it is expected that Islamic banks will continue to survive and have the potential to develop.

Customer value and customer satisfaction significantly influence (Jiang *et al.*, 2016; Redda *et al.*, 2017; Armstrong *et al.*, 2017; Rahayu *et al.*, 2020; Kusumawati & Rahayu, 2020). Customer value is an assessment of the experience of utilizing a bought or consumed product or service based on comparing the advantages



obtained with the sacrifice of value offered (Fathima & Muthumani, 2015). The dimensions of customer value in this study included product value, service value, employee value, and image value (Maroofi, 2012; Afiff & Astuti, 2013). Products are considered to have high value in customers' eyes if they have quality and benefits, with minimal sacrifices to get them (Keshavarz & Jamshidi, 2018; El-Adly, 2019). Customers who want to use the available products or services will take the time to observe products or services that meet the desired category. If the customer assesses that the product or service from the bank can provide added value, the customer will be satisfied with the product offered.

Brand equity is one of the variables that has an influence on customer satisfaction (Budiarti *et al.*, 2013; Makanyeza & Chikazhe, 2017; Keshavarz & Jamshidi, 2018; González-Mansilla *et al.*, 2019; Pratama *et al.*, 2019; Fauziah & Irwanto, 2020; Tran *et al.*, 2020). In general, it can increase or decrease customer satisfaction. Strong brand equity will increase customer satisfaction; weak brand equity will reduce the level of customer satisfaction.

One study showed that brand equity has an indirect effect on customer satisfaction. Besides, there are also study results proving that customer satisfaction significantly intervened by customer value and its effect on brand equity (Elsamen, 2015). Brand equity helps translate, process, and store further details about the goods and services offered by banking. It gives customers the confidence to make decisions about using products offered by Islamic banking, thus increasing customer value. Finally, increased customer value will realize customer satisfaction. From the literature review and empirical studies, the following hypotheses were made:

- H8: Customer satisfaction is significantly influenced by customer value.
- H9: Customer satisfaction is significantly influenced by determinants of brand equity.
- H10: Customer satisfaction is significantly influenced by determinants of brand equity, where customer value serves as an intervening variable.

#### **Customer Value**

Customer value is the difference in benefits customers get compared to the costs they spend (Amstrong *et al.*, 2017). Customer value is the customers' total evaluation of a product's quality, based on their opinion of what they get and what they spend (Zietsman *et al.*, 2019). Brand equity is one variable that determines the high and low customer value.

Previous research has proven that customer value is significantly influenced by brand equity (Ramadhian *et al.*, 2018; Elsamen, 2015; Hakim *et al.*, 2017; Subagiyo & Adlan, 2018; Amoako, 2019). That is, the better the brand equity can increase the value for customers. On the other hand, poor brand equity can reduce customer value. So, in general, brand equity can increase or decrease customer value. The hypothesis is formulated as follows:

H11: Customer value is significantly influenced by determinants of brand equity

## **RESEARCH METHOD**

This research was associative quantitative research using an explanatory quantitative approach (Sekaran & Bougie, 2016). The population in this study was all branch office customers of Islamic Commercial Banks in East Java. Preliminary studies were conducted at the branch offices of Islamic Commercial Banks (ICBs) in Surabaya, including Bank Syariah Mandiri (BSM) Surabaya Darmo branch office (Ilunsari, 2019), Bank Muamalat Indonesia (BMI) Surabaya Darmo branch office (Rizma, 2019), BNI Syariah Surabaya Dharmawangsa branch office (Christawati, 2020), and BRI Syariah Surabaya branch office (Yulia, 2019) in the end of 2019 (before BMS, BRI Syariah, and BNI Syariah were merged into Bank Syariah Indonesia (BSI) on February 1, 2021).

The sampling technique used in this study was accidental sampling (Sekaran & Bougie, 2016). The sample number, as many as 160, was based on the number of latent variable indicators multiplied by 5-10 (Ferdinand, 2014). The criteria used to take samples were respondents who (1) had used Islamic commercial banks at least 1 (one) time in the last 3 months manually (service at bank employees, customer service (CS), tellers, and security guard) and (2) had



1 (one) time in a month visited online the bank's website to view balances, make transfer transactions, book transfers, payments, m-banking, ATMs, and calling CS (Azam, 2015; Ali Khan *et al.*, 2019).

Data were collected through surveys by distributing questionnaires to selected respondents (Sugiyono, 2015; Husnurrosyidah, 2019). The measurement scale used is a Likert scale of 1-5: 1 for very low; 5 for very high. Of the data collected, only 154 could be analyzed (96% response rate) (Hair, J. *et al.*, 2019). Due to the Covid-19 pandemic, BNI Syariah Surabaya Dharmawangsa and Bank Syariah Mandiri (BSM) Surabaya Darmo did not permit the authors to collect data.

With smartPLS 3.0 software, data were analyzed using the Partial Least Square Structural Equation Model (PLS-SEM) (Sudarsono *et al.*, 2021). PLS-SEM was chosen because (1) the research model was complex, according to the type of correlation hypothesized (direct and intervening), and (2) it can analyze constructs formed with reflective and formative indicators (Hair *et al.*, 2017).

#### RESULT AND DISCUSSION

The results of the calculation of the algorithm analysis (outer model) with the SmartPLS version 3.0 software are shown in Figure 1.

In the outer model, convergent validity shows the value of outer loadings. Figure 2 shows that the value of the outer loadings is greater than 0.5, indicating that the convergent validity value has met the requirements to be tested. The determination of whether the discriminant validity value meets the requirements or not was carried out based on Average Variance Extracted (AVE). If the AVE value exceeds 0.5, the discriminant validity meets the required conditions.

The calculation results of the AVE values met the requirements with the following consecutive values: brand equity: 0.508; customer value: 0.642; customer satisfaction: 0.774; and customer loyalty: 0.621. The cross-loading values of each indicator on the measured variable also met the requirements because their values were greater than those of other latent variables.

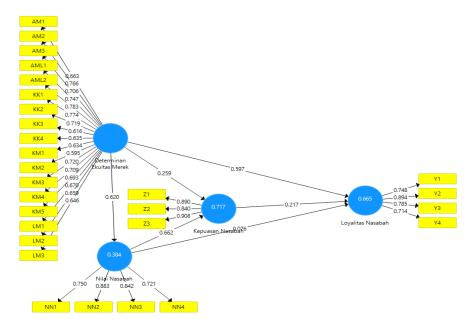


Figure 1
Algorithm Analysis Model (OuterModel)

A research instrument is said to be reliable if composite reliability is above 0.7 and Cronbach's alpha is above 0.6 (Subagiyo, 2017). Composite reliability and Cronbach's alpha for each variable brand equity, customer value, customer satisfaction, and customer loyalty were as follows: 0.935 and 0.925, 0.877 and 0.812, 0.911 and 0.854, and 0.867 and 0.767.

Inner model testing shows the relationship between the latent variables studied. The results of the inner model testing with bootstrapping test produce a coefficient of determination R-square. The larger the R-Square value, the better the predictor model explains variance. The ranges of R-Square values are as follows: > 0.75 (very strong); 0.6-0.750 (strong); 0.450-0.599 (moderate); 0.2-0.449 (weak) and <0.200 (very weak).

In this study, the customer loyalty variable had an R-square value of 0.657, meaning that 65.7% of it can be explained by brand loyalty, brand awareness, quality impression, brand association, and other brand assets, as well as customer value and customer satisfaction, are all things that affect a brand's equity. The remaining 34,3 percent is affected by variables other than brand equity, customer value, and customer happiness. Then, customer satisfaction has an R-Square value of 0.716, meaning



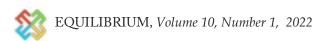
that 71,6% of it can be explained by brand equity is determined by brand loyalty, brand awareness, perceived quality, brand associations, and other brand assets (X1), customer value (X2), while the remaining 28.4% is explained by other variables not observed in this study. Furthermore, the customer value (X2) has a weak model, which has an R-Square value of 0.382, meaning that 38.2% of it can be explained by the determinants of brand equity, while the remaining 61.8% is influenced by other variables besides the determinant variable of brand equity outside this research.

The tested hypothesis is observable from the *t*-statistics value that must be above 1.64 to test the one-tailed hypothesis at 5 percent alpha.

Table 1 Hypothesis Testing Results (*t*-statistics and *p*-values)

Path Analysis Equation	<i>t</i> -statistics (>1.64)	<i>p</i> -values (<0.05)	Note
Determinants of Brand Equity à Customer			
Loyalty	8.594	0.000	Accepted
Determinants of Brand Equity à Customer			
Satisfaction à Customer Loyalty	2.278	0.012	Accepted
Determinants of Brand Equity à Customer			
Value à Customer Loyalty	0.751	0.226	Rejected
Determinants of Brand Equity à Customer Value à Customer Satisfaction à Customer			
Loyalty	2.230	0.013	Accepted
Customer Value à Customer Loyalty	0.778	0.219	Rejected
Customer Value à Customer Satisfaction à			
Customer Loyalty	2.380	0.009	Accepted
Customer Satisfaction à Customer Loyalty	2.552	0.005	Accepted
Customer Value à Customer Satisfaction	11.627	0.000	Accepted
Determinants of Brand Equity à Customer			
Satisfaction	3.664	0.000	Accepted
Determinants of Brand Equity à Customer			
Value à Customer Satisfaction	6.584	0.000	Accepted
Determinants of Brand Equity à Customer			
Value	9.115	0.000	Accepted

Source: Data processed (2020)



The determinants of brand equity consist of five dimensions: brand loyalty, brand awareness, perceived quality, brand associations, and other brand assets that significantly affect customer loyalty. The stronger determinants of brand equity of products and services received by customers, the more loyal the customers are to ICBs in East Java. These results were consistent with the studies that proved that brand equity significantly influences customer loyalty (Tjiptono, 2014; Makanyeza & Chikazhe, 2017; Abdullah *et al.*, 2018; Hasrat *et al.*, 2020). However, these contradicted the results of studies that showed that brand equity does not affect customer loyalty (Chen & Myagmarsuren, 2011; Ramaseshan *et al.*, 2013; Liu *et al.*, 2016; Aspizain, 2016).

Customer loyalty is significantly intervened by customer satisfaction and affected by the determinants of brand equity. When customer satisfaction functions as an intervening variable, customers of ICBs in East Java are more loyal the greater the brand equity determinants of the goods and services they get. Consistent with the findings of other studies shows that customer loyalty is significantly influenced by customer satisfaction and influenced by brand equity (Andreani *et al.*, 2012; Budiarti *et al.*, 2013; Amoako, 2019).

The determinants of brand equity have no influence on customer loyalty when customer satisfaction serves as an intervening variable. It indicates that customers consider the customer value provided by Islamic banking to be the same because it has become banks' minimum standard of service. Therefore, customers do not become loyal automatically. The findings of this study contradict those of previous studies, which revealed that customer loyalty is significantly influenced by determinants of brand equity, where customer value acts as an intervening (Tjiptono, 2014; Elsamen, 2015; Hendrata *et al.*, 2021).

Customer loyalty is intervened by customer satisfaction and customer value and affected by brand equity. Therefore, brand equity indirectly influences consumer loyalty via customer value and customer satisfaction via customer value. The results of this study supported the results of studies that revealed that brand equity affects customer value (Subagiyo & Adlan, 2018; Rita & Kumayas, 2020). The results of this study followed the studies conducted by Afiff & Astuti (2013) and Elsamen (2015) that stated that customer satisfaction serves as an intervening variable in the relationship between customer value and customer loyalty in Islamic banks.



Customer loyalty is significantly by does not influence by customer value. Therefore, indicating that increasing or decreasing customer value does not determine customer loyalty. The results of this study do not match those of other studies that show customer value has a big effect on customer loyalty (Fathima & Muthumani, 2015; Kusumawati & Rahayu, 2020). The findings of this study contrast with research findings that show customer loyalty is significantly influenced by customer value in Indonesian Islamic banking (Fitri *et al.*, 2019)

Customer loyalty is significantly affected by customer value, where customer satisfaction is an intervening variable. Therefore, the higher the customer value, the higher customer satisfaction and the higher customer loyalty. The results of these findings followed research that stated that customer value affects customer loyalty significantly with intervention by customer satisfaction (Afiff & Astuti, 2013; Seiler *et al.*, 2013; Elsamen, 2015; Triono *et al.*, 2020; Indana, 2020). However, this study's findings countered the findings of Suliyanto (2013)), who concluded that customer value did not affect customer loyalty via customer satisfaction.

Customer loyalty is significantly influenced by customer satisfaction. The more satisfied customers are with Islamic Commercial Banks (ICBs) products and services in East Java, the more loyal they will be. The results of this study strengthened the results of previous studies, which proved that customer satisfaction is one of the determinants of customer loyalty (Sayani, 2015; Pasha & Waleed, 2016). Satisfied customers tend to use products and services repeatedly (Mohsin Butt & Aftab, 2013; Elmontaser & Alhabshi, 2016; Zameer *et al.*, 2019; Albari & Kartikasari, 2019). The results of this study were also in accordance with the results of previous studies with the object of Islamic banks that proved that customer satisfaction of Islamic commercial banks in Indonesia directly affects customer loyalty (Sunaryo, 2013; Kurniati *et al.*, 2015; Kashif *et al.*, 2016; Rahman, 2017; Aisyah, 2018; Asnawi *et al.*, 2019; Fauzi & Suryani, 2019).

Customer satisfaction is significantly affected by customer value. Therefore, the higher the customer value, the more satisfied customers are at ICBs in East Java. Customer value has a significant impact on customer satisfaction, as shown by this study's findings, which reflect what previous research has shown (Jiang *et al.*, 2016; Kotler, Armstrong, & Buchwitz, 2017; Redda *et al.*, 2017; Kusumawati & Rahayu, 2020; Rahayu *et al.*, 2020).

It is clear that the factors that customer satisfaction is significantly affected by brand equity. A good determinant of brand equity can increase customer satisfaction, while a bad one will reduce it. The results of this study were in line with the results of studies that stated that brand equity affects customer satisfaction (Budiarti *et al.*, 2013; Makanyeza & Chikazhe, 2017; Keshavarz & Jamshidi, 2018; González-Mansilla *et al.*, 2019; Pratama *et al.*, 2019; Fauziah & Irwanto, 2020; Tran *et al.*, 2020).

The factors that affect brand equity significantly affect customer satisfaction, with customer value an intervening variable. A bad determinant of brand equity will reduce customer satisfaction through customer value. The findings of this research were congruent with those of prior investigations, which concluded that brand equity affects customer satisfaction indirectly through customer value. The findings of this research supported the results of Elsamen (2015), that revealed that brand equity contributes to customer satisfaction where customer value acts as an intervening variable.

Customer value is influenced by brand equity. If stronger the determinant of equity is stronger, the value of the customer will increase. Conversely, if the determinants of brand equity weaken, it will reduce customer value. These results are in line with the findings suggesting that Customer value is significantly influenced by brand equity (Ramadhian *et al.*, 2018; Elsamen, 2015; Hakim *et al.*, 2017; Subagiyo & Adlan, 2018; Amoako, 2019). Brand equity helps customers interpret, process, and store vast amounts of information about products and brands.

## **CONCLUSION**

ICBs have other brand assets (unique) that can help convince customers about the guarantee/quality of ICBs products and services. The other brand assets in this study include the top brand award from Infobank, SWA, a survey institution that prides itself on its customers, and the name of the ICBs becomes the pride of the customers to prevent competitors from distorting customer loyalty to the ICBs. However, through customer value, customer loyalty is not significantly affected by the factors that determine brand equity because ICBs' customers still believe that ICBs' products are categorized as general and standard



like other banks'. Regardless of customer loyalty or disloyalty, this variable must be considered.

The results of this study have limitations in answering all questions. The limitations are as follows: first, this study only obtained two research objects from Islamic Commercial Banks in East Java, which were Bank Muamalat Indonesia (BMI) Surabaya Dharma main branch (KCU) and Bank Rakyat Indonesia Syariah (BRIS) Surabaya main branch (KCU). Future research is expected to make the entire ICBs a place of research. Therefore, respondents with different economic, social, and cultural backgrounds will be found, so their patterns may differ. Secondly, due to time constraints during interviews, the sample data obtained may be biased. Thirdly, the measuring instrument used is valid but still needs further refinement to be used in further research.

#### REFERENCES

- Abd Ghani, M., Rahi, S., Mansour, M., Abed, H., & Alnaser, F. M. (2017). Determinants of Customer Loyalty: The Role of Service Quality, Customer Satisfaction and Bank Image of Islamic Banks in Palestine. *International Journal of Economics & Management Sciences*, 6(5), 1–4. https://doi.org/10.4172/2162-6359.1000461
- Abdullah, K. A., Marnisah, L.-, & Hildayanti, S. K. (2018). Pengaruh Brand Equity Terhadap Loyalitas Nasabah PT. Bank Panin Dubai Syariah, Tbk. Cabang Palembang. *Jurnal Ecoment Global*, 3(1), 362–372. https://doi.org/10.35908/jeg.v3i1.358
- Abror, A., Patrisia, D., Engriani, Y., Evanita, S., Yasri, Y., & Dastgir, S. (2019). Service quality, religiosity, customer satisfaction, customer engagement and Islamic bank's customer loyalty. *Journal of Islamic Marketing*, 11(6), 1691–1705. https://doi.org/10.1108/JIMA-03-2019-0044
- Afiff, A. Z., & Astuti, R. D. (2013). The Addition of Spiritual Dimension on Customer Value to Investigate the Relationship of Customer Value, Customer Satisfaction and Behavior Intention on Islamic Banks Saving Products in Indonesia. *ASEAN Marketing Journal*, 1(1), 13–24. https://doi.org/10.21002/amj.v1i1.1978
- Ahmad, Z., & Hashim, R. (2011). Customer's Brand Equity and Customer Loyalty: A Study on Hotel's Conference Market. World Applied Sciences Journal, 12(Special Issue of Tourism & Hospitality), 44–49. https://www.researchgate.net/profile/Rahmat\_Hashim2/publication/258960227\_Customer's\_Brand\_Equity\_and\_Customer\_Loyalty\_A\_Study\_on\_Hotel's\_Conference\_Market/links/00b4952984f387c4b9000000/Customers-Brand-Equity-and-Customer-Loyalty-A-Study-on-Hotels-Confer
- Aisyah, M. (2018). Islamic Bank Service Quality and Its Impact on Indonesian Customers' Satisfaction and Loyalty. *Al-Iqtishad: Jurnal Ilmu Ekonomi Syariah*, 10(2), 367–388. https://doi.org/10.15408/aiq.v10i2.7135
- Alafeef, M. (2020). The Influence of Service Marketing Mix on Customer Loyalty towards Islamic Banks: Evidence from Jordan. *International Journal of Academic Research in Accounting, Finance and Management Sciences*, 10(3), 239–255. https://doi.org/10.6007/ijarafms/v10-i3/7862



- Albaity, M., & Rahman, M. (2021). Customer loyalty towards islamic banks: The mediating role of trust and attitude. *Sustainability (Switzerland)*, 13(19), 1–19. https://doi.org/10.3390/su131910758
- Albari & Kartikasari. (2019). The Influence of Product Quality, Service Quality and Price on Customer Satisfaction and Loyalty. In *AJEFB Asian Journal of Entrepreneurship and Family Business* (Vol. 3, Issue 1). https://www.researchgate.net/publication/339796640\_The\_Influence\_of\_Product\_Quality\_Service\_Quality\_and\_Price\_on\_Customer\_Satisfaction\_and\_Loyalty
- Ali Khan, M., Zubair, S. S., & Malik, M. (2019). An assessment of e-service quality, e-satisfaction and e-loyalty Case of online shopping in Pakistan. *South Asian Journal of Business Studies*, 8(3), 283–302. https://doi.org/DOI: 10.1108/SAJBS-01-2019-0016
- Alshurideh, M. T., Al-Hawary, S. I. S., Mohammad, A. M. E., Al-Hawary, A. A., & Al Kurdi, B. H. (2017). The Impact of Islamic Banks' Service Quality Perception on Jordanian Customers Loyalty. *Journal of Management Research*, 9(2), 139–159. https://doi.org/10.5296/jmr.v9i2.10664
- Amin, M. (2016). Internet banking service quality and its implication on e-customer satisfaction and e-customer loyalty. *International Journal of Bank Marketing*, 34(3), 280–306. https://doi.org/10.1108/IJBM-10-2014-0139
- Amin, M., Isa, Z., & Fontaine, R. (2013). Islamic banks: Contrasting the drivers of customer satisfaction on image, trust, and loyalty of Muslim and non-Muslim customers in Malaysia. *International Journal of Bank Marketing*, 31(2), 79–97. https://doi.org/10.1108/02652321311298627
- Amoako, G. K. (2019). Relationship Marketing, Orientation, Brand Equity and Firm Value: The Mediating Role of Customer Value An Emerging Market Perspective. *Journal of Relationship Marketing*, 18(4), 1–29. https://doi.org/10.1080/15332667.2019.1639589
- Amstrong, G., Kotler, P., Trifts, V., & Buchwitz, L. A. (2017). Marketing an Introducing. *Toronto: Pearson Education, Inc.* https://b-ok.asia/book/6042427/779a45
- Andhika, A. (2021). Pengaruh Kepuasan Nasabah, Ekuitas Merek, Citra Perusahaan, dan Kepuasan Pelanggan terhadap Loyalitas Pelanggan. *Syntax Literate*; *Jurnal Ilmiah Indonesia*, 6(12), 6014–6030. https://doi.org/10.36418/syntax-literate.v6i12.5035



- Andreani, F., Taniaji, T. L., & Made Puspitasari, R. N. (2012). The Impact of Brand Image Towards Loyalty with Satisfaction as A Mediator in McDonald's. *Jurnal Manajemen Dan Kewirausahaan*, 14(1), 63–70. https://doi.org/10.9744/jmk.14.1.64-71
- Aramburu, I. A., & Pescador, I. G. (2019). The Effects of Corporate Social Responsibility on Customer Loyalty: The Mediating Effect of Reputation in Cooperative Banks Versus Commercial Banks in the Basque Country. *Journal of Business Ethics*. https://doi.org/10.1007/s10551-017-3438-1
- Armstrong, G., Kotler, P. T., Trifts, V., & Buchwitz, L. A. (2017). Marketing: An Introduction. *Canada Inc: Pearson*. https://b-ok.asia/book/3606203/0faab8
- Asnawi, N., Sukoco, B. M., & Fanani, M. A. (2019). The role of service quality within Indonesian customers satisfaction and loyalty and its impact on Islamic banks. *Journal of Islamic Marketing*, 11(1), 192–212. https://doi.org/10.1108/JIMA-03-2017-0033
- Aspizain, C. (2016). The Effects Of Service Quality And Corporate Rebranding On Brand Image, Customer Satisfaction, Brand Equity And Customer Loyalty: Study In Advertising Company At TVONE. Russian Journal of Agricultural and Socio-Economic Sciences, 60(12), 209–217.
- Azam, A. (2015). Investigation of psychological dimensions of trust on e-loyalty: A case of Saudi Arabia consumers. *Journal of Islamic Marketing*, 6(2), 224–249. https://doi.org/10.1108/JIMA-12-2013-0083
- Bojei, J., & Hoo, W. C. (2012). Brand equity and current use as the new horizon for repurchase intention of smartphone. *International Journal of Business and Society*, 13(1), 33–48.
- Budiarti, A., Surachman, Hawidjojo, & Djumahir. (2013). Brand Equity and Customer Satisfaction as the Mediation of Advertisement influence and the Service Quality to Loyalty the Passengers of International Flight at Garuda Indonesia Airlines. *IOSR Journal of Business and Management*, 9(2), 1–15. https://doi.org/10.9790/487X-0920115
- Budiawati, A. D. (2019). *Rahasia Dapur` Bank Syariah Jaga Loyalitas Nasabah*. Https://Www.Dream.Co.Id/. https://www.dream.co.id/dinar/carabank-syariah-jaga-loyalitas-nasabah-190315v.html
- Chen, C. F., & Myagmarsuren, O. (2011). Brand equity, relationship quality, relationship value, and customer loyalty: Evidence from the



- telecommunications services. *Total Quality Management and Business Excellence*, 22(9), 957–974. https://doi.org/10.1080/14783363.2011.593872
- Christawati, I. (2020). Wawancara Penelitian Pendahuluan. Surabaya.
- El-Adly, M. I. (2019). Modelling the relationship between hotel perceived value, customer satisfaction, and customer loyalty. *Journal of Retailing and Consumer Services*, 50(322–332), 1–11. https://doi.org/10.1016/j.jretconser.2018.07.007
- Elmontaser, M. A., & Alhabshi, S. M. B. S. J. (2016). The impact of service quality on Malaysian muslim islamic bank customers: Satisfaction, loyalty and retention. *Al-Shajarah*, 21(3). https://journals.iium.edu.my/shajarah/index.php/shaj/article/view/418
- Elsamen, A. A. (2015). Online Service Quality and Brand Equity: The Mediational Roles of Perceived Value and Customer Satisfaction. *Journal of Internet Commerce*, 14(4), 509–530. https://doi.org/10.1080/15332861.20 15.1109987
- Fathima, Y. A., & Muthumani, S. (2015). Customer Loyalty in Internet Banking. *Research Journal of Applied Sciences, Engineering and Technology*, 10(6), 701–706. https://doi.org/10.19026/rjaset.10.2480
- Fauzi, A. A., & Suryani, T. (2019). Measuring the effects of service quality by using CARTER model towards customer satisfaction, trust and loyalty in Indonesian Islamic banking. *Journal of Islamic Marketing*, 10(1), 269–289. https://doi.org/10.1108/JIMA-04-2017-0048
- Fauziah, A., & Irwanto, J. (2020). Brand Equity Dimensions of Mediation in Satisfaction as Customer Loyalty. *Wiga: Jurnal Penelitian Ilmu Ekonomi*, 10(1), 66–77. https://doi.org/10.30741/wiga.v10i1.518
- Ferdinand, A. (2014). Structural Equation Modeling Dalam Penelitian Manajemen (5th ed.). BP Undip.
- Fitri, L. E., Lubis, P., & Amri, A. D. (2019). The Determinants Of Customer Loyalty In Sharia Bank In Jambi With Islamic Approach. *Maqdis: Jurnal Kajian Ekonomi Islam*, 4(2), 129–140. https://doi.org/10.15548/maqdis.v4i2.251
- Fitria, L. E., Basrib, Y. Z., & Maryantib, T. (2019). The Mediating Effect of Customer Satisfaction on Customer Loyalty: A Study of Islamic Banks in Indonesia.



- *Journal of Islamic Finance*, 8(1), 048–059. https://journals.iium.edu.my/iiibf-journal/index.php/jif/article/download/304/151
- Fitriasari, R., Kamaliah, K., & Basri, Y. M. (2018). Pengaruh Syariah Governance Terhadap Kinerja Bank Syariah Dengan Loyalitas Nasabah Sebagai Variabel Mediasi (Studi Pada Bank Umum Syariah Dan Unit Usaha Syariah Di Provinsi Riau). *Ekonomi*, 26(3), 147–163. https://doi.org/DOI: http://dx.doi.org/10.31258/je.26.3.p.147-163
- González-Mansilla, Ó., Berenguer-Contrí, G., & Serra-Cantallops, A. (2019). The impact of value co-creation on hotel brand equity and customer satisfaction. *Tourism Management*, 75, 51–65. https://doi.org/10.1016/j. tourman.2019.04.024
- Hair, J., B., W. C., Babin, B. J., & Anderson, R. E. (2019). Multivariate Data Analysis. *New Jersey: Prentice-Hall, Inc.* https://b-ok.asia/book/5393975/e2f865
- Hair, J. F., Ringle, C. M., & Sarstedt, M. (2017). A Primer on Partial Least Squares Structural Equation Modeling (PLS-SEM). In *Thousand Oaks: Sage.* (2nd ed.). https://b-ok.asia/book/3675124/deb725
- Hakim, L., Susanti, N., & -, U. (2017). Influence of Customer Relationship Management, Brand Equity, Perceived Product Quality, Perceived Price on Customer Value and Purchase Intention (Studies Philips Light Bulb in Batam). *International Journal of Economics and Finance*, 9(7), 122–131. https://doi.org/10.5539/ijef.v9n7p122
- Hallowell, R. (1996). The relationships of customer satisfaction, customer loyalty, and profitability: an empirical study. *International Journal of Service Industry Management*, 7(4), 27–42. https://doi.org/10.1108/09564239610129931
- Hasnelly, & Yusuf, E. (2012). Analysis of Market-Based Approach on the Customer Value and Customer Satisfaction and Its Implication on Customer Loyalty of Organic Products in Indonesia. *Procedia Social and Behavioral Sciences*, 40, 86–93. https://doi.org/10.1016/j.sbspro.2012.03.165
- Hasrat, T., Mahfudnurnajamuddin, ., Djamereng, A., Hasan, S., & Budiandriani, . (2020). An Examination of The Determinants of Customer Loyalty. *European Journal of Business and Management Research*, 5(4), 1–6. https://doi.org/10.24018/ejbmr.2020.5.4.478
- Hendrata, A. A., Tinaprilla, N., & Safari, A. (2021). The Effect of Brand Equity and Electronic Word of Mouth (E WOM) on Customer Satisfaction and



- Loyalty in E-commerce Marketplace. *International Journal of Research and Review*, 8(4), 308–315. https://doi.org/10.52403/ijrr.20210437
- Hidayat, R., Akhmad, S., & Machmud, M. (2015). Effects of Service Quality, Customer Trust and Customer Religious Commitment on Customers Satisfaction and Loyalty of Islamic Banks in East Java. *Al-Iqtishad: Journal of Islamic Economics*, 7(2), 151–164. https://doi.org/10.15408/ijies.v7i2.1681
- Husnurrosyidah, H. (2019). Pengendalian Internal, Love Of Money Terhadap Kecenderungan Kecurangan Akuntansi di BMT Kabupaten Kudus. *Ekonika: Jurnal Ekonomi Universitas Kadiri*, 4(2), 140–156. https://doi.org/10.30737/ekonika.v4i2.434
- Ilunsari, A. W. (2019). Wawancara Penelitian Pendahuluan. Surabaya.
- Indana, R. (2020). Effect of Customer Value and Satisfaction on Customer Loyalty: Evidence on Indonesian Islamic Bank. *EkBis: Jurnal Ekonomi Dan Bisnis*, 4(1), 413–422. https://doi.org/10.14421/ekbis.2020.4.1.1248
- Istikomah, & Mulazid, A. S. (2018). Pengaruh Brand Image Dan Kepercayaan Terhadap Loyalitas Nasabah PT. BNI Syariah Cabang Fatmawati Jakarta. *EQUILIBRIUM: Jurnal Ekonomi Syariah*, 6(1), 78–92. https://doi.org/http://dx.doi.org/10.21043/equilibrium.v6i1.3086.
- Jiang, L., Jun, M., & Yang, Z. (2016). Customer-perceived value and loyalty: how do key service quality dimensions matter in the context of B2C e-commerce? *Service Business*, 10(2), 301–317. https://doi.org/10.1007/s11628-015-0269-y
- Kashif, M., Abdur Rehman, M., & Pileliene, L. (2016). Customer perceived service quality and loyalty in Islamic banks. *The TQM Journal*, 28(1), 62–78. https://doi.org/10.1108/TQM-01-2014-0006
- Keshavarz, Y., & Jamshidi, D. (2018). Service quality evaluation and the mediating role of perceived value and customer satisfaction in customer loyalty. *International Journal of Tourism Cities*, 4(2), 220–244. https://doi.org/10.1108/IJTC-09-2017-0044
- Kotler, P., & Keller, K. L. (2016). Marketing Mangement. In *Pearson Edition Limited*. https://b-ok.asia/book/3357739/fa6044
- Kotler, Philip, & Keller, K. L. (2012). Marketing management. *Pearson Education International*.



- Kurniati, R. R., Arifin, Z., Hamid, D., & Suharyono. (2015). The Effect of Customer Relationship Marketing (CRM) and Service Quality to Corporate Image, Value, Customer Satisfaction, and Customer Loyalty. *European Journal of Business and Management*, 7(11), 107–119. https://doi.org/10.1.1.735.5130
- Kurniawan, P., & Sumardi, D. (2018). Pengaruh Ekuitas Merek Dan Kepuasan Konsumen Terhadap Loyalitas Konsumen (Study Kasus Terhadap Produk Tabungan Pasar pada PD BPR Bank Cirebon). *Value : Jurnal Manajemen Dan Akuntansi*, 10(1). https://doi.org/10.32534/jv.v10i1.315
- Kusumawati, A., & Rahayu, K. S. (2020). The effect of experience quality on customer perceived value and customer satisfaction and its impact on customer loyalty. *TQM Journal*, 32(6), 1525–1540. https://doi.org/10.1108/TQM-05-2019-0150
- Liu, F.-M., Hu, Y.-Ji., Kao, J.-Y., & Ching, S.-L. (2016). Examining the indirect effect of customer involvement for the relationship between brand equity and customer loyalty. *International Journal of Organizational Innovation*, 9(2), 76–85. https://www.ijoi-online.org/index.php/back-issues/50-volume-9-number-2-october-2016
- Makanyeza, C., & Chikazhe, L. (2017). Mediators of the relationship between service quality and customer loyalty: Evidence from the banking sector in Zimbabwe. *International Journal of Bank Marketing*, 35(3), 540–556. https://doi.org/10.1108/IJBM-11-2016-0164
- Manik, A. F. I. (2019). Customer Satisfaction and Loyalty in Islamic Banking: The Role of Quality, Economic, and Image. *IOP Conference Series: Materials Science and Engineering*, 662(3). https://doi.org/10.1088/1757-899X/662/3/032027
- Maroofi, F. (2012). Investigating the Service Brand, Customers Value and its Perspective. *International Journal of Academic Research in Accounting, Finance and Management Sciences*, 2(4).
- Mohsin Butt, M., & Aftab, M. (2013). Incorporating attitude towards Halal banking in an integrated service quality, satisfaction, trust and loyalty model in online Islamic banking context. *International Journal of Bank Marketing*, 31(1), 6–23. https://doi.org/10.1108/02652321311292029



- Mutmainnah, M. (2018). Pengaruh Kualitas Layanan Dan Citra Perusahaan Terhadap Kepuasan Dan Loyalitas Nasabah. *Jurnal Manajemen Dan Pemasaran Jasa*, 10(2). https://doi.org/10.25105/jmpj.v10i2.2344
- Nguyen, D. T., Pham, V. T., Tran, D. M., & Pham, D. B. T. (2020). Impact of service quality, customer satisfaction and switching costs on customer loyalty. *Journal of Asian Finance, Economics and Business*, 7(8), 395–405. https://doi.org/10.13106/JAFEB.2020.VOL7.NO8.395
- Oliver, R. L. (2014). *Satisfaction: A Behavioral Perspective on the Consumer* (13th ed.). Mc Graw Hill. https://doi.org/https://doi.org/10.4324/9781315700892
- Oliver, R. L., & Swan, J. E. (1989). Consumer Perceptions of Interpersonal Equity and Satisfaction in Transactions: A Field Survey Approach. *Journal of Marketing*, 53(2). https://doi.org/10.2307/1251411
- Özkan, P., Süer, S., Keser, İ. K., & Kocakoç, İ. D. (2019). The effect of service quality and customer satisfaction on customer loyalty: The mediation of perceived value of services, corporate image, and corporate reputation. *International Journal of Bank Marketing*, 38(2), 384–405. https://doi.org/10.1108/IJBM-03-2019-0096
- Pasha, A. T., & Waleed, A. (2016). Factors Affecting Customer Loyalty In Banking Sector Of Punjab, Pakistan. *Paradigms*, 10(2), 43–52. https://doi.org/10.24312/paradigms100204
- Pratama, M. A., Siregar, R. P. S., & Sihombing, S. O. (2019). The Effect of Consumer-Based Brand Equity and Satisfaction on Loyalty: An Empirical Study. *Jurnal Economia*, 15(2), 275–291. https://doi.org/10.21831/economia.v15i2.27314
- Rachmawati, N. A., Gani, L., & Rossieta, H. (2017). Loyalitas Nasabah Dan Kinerja Perbankan Di Indonesia. *Jurnal Keuangan Dan Perbankan*, 21(1), 144–156. https://doi.org/10.26905/jkdp.v21i1.1235
- Rahayu, Y. S., Setiawan, M., Irawanto, D. W., & Rahayu, M. (2020). Muslim customer perceived value on customer satisfaction and loyalty: Religiosity as a moderation. *Management Science Letters*, 10(5), 1011–1016. https://doi.org/10.5267/j.msl.2019.11.009
- Rahim, Z. A., Voon, B. H., & Mahdi, R. (2020). The impact of service quality on business commitment in contract manufacturing services: an exploratory study of F&B industry in Malaysia. *International Journal of Business and Society*, 21(1), 197–216.



- Rahman, A. U. (2016). Customer Loyalty Toward Islamic and Conventional Banks; Mediator Role of Customer Satisfaction. *SSRN Electronic Journal*, 1(5), 1–23. https://doi.org/10.2139/ssrn.2860534
- Ramadhian, R., Hendriani, S., & Restuti, S. (2018). Peran Brand Equity Terhadap Customer Value Dan Repurchase Intention Produk Kartu Simpati Di Kota Pekanbaru. *Jurnal Daya Saing*, 4(1), 115–122. https://doi.org/10.35446/dayasaing.v4i1.141
- Ramaseshan, B., Rabbanee, F. K., & Hui, L. T. H. (2013). Effects of customer equity drivers on customer loyalty in B2B context. *Journal of Business and Industrial Marketing*, 28(4), 335–346. https://doi.org/10.1108/08858621311313929
- Rangkuti, F. (2012). Measuring Customer satisfaction: Gaining Customer Relationship Strategy. In *Jakarta: PT. Gramedia Pustaka Utama*. PT. Gramedia Pustaka Utama.
- Rashid, M. H. U., Nurunnabi, M., Rahman, M., & Masud, M. A. K. (2020). Exploring the relationship between customer loyalty and financial performance of banks: Customer open innovation perspective. *Journal of Open Innovation: Technology, Market, and Complexity, 6*(4). https://doi.org/10.3390/joitmc6040108
- Redda, E. H., Surujlal, J., & Leendertz, V. (2017). Internet banking service quality in South Africa: A qualitative analysis of consumer perceptions. *International Journal of Trade and Global Markets*, 10(1), 67–74. https://doi.org/10.1504/IJTGM.2017.082373
- Rita, R., & Kumayas, F. F. (2020). Analisis Pengaruh Brand Equity dan Perceived Product Quality terhadap Customer Value. *Jesya (Jurnal Ekonomi & Ekonomi Syariah)*, 3(1), 111–118. https://doi.org/10.36778/jesya.v3i1.131
- Rizma. (2019). Wawancara Penelitian Pendahuluan. Surabaya.
- Rofiq, A., Suryadi, N., & Faidah, N. N. (2009). Peran Ekuitas Merek Terhadap Loyalitas Pelanggan Pada Industri Telepon Seluluer. *The 3rd National Conference on Management Research*, 1–14. http://ainurrofiq.lecture.ub.ac.id/files/2012/02/MP.PERANAN-EKUITAS-MEREK-TERHADAP-LOYALITAS-PELANGGAN-PADA.pdf
- Sari, D. C., & Marlien, R. A. (2019). Pengaruh kualitas layanan, kepercayaan, dan nilai pelanggan terhadap loyalitas pelanggan (Studi pada nasabah tabungan Bank BNI Syariah Cabang Semarang). *Proceeding SENDI\_U*.



- Sayani, H. (2015). Customer satisfaction and loyalty in the United Arab Emirates banking industry. *International Journal of Bank Marketing*, 33(3), 351–375. https://doi.org/10.1108/IJBM-12-2013-0148
- Seiler, V., Rudolf, M., & Krume, T. (2013). The influence of socio-demographic variables on customer satisfaction and loyalty in the private banking industry. *International Journal of Bank Marketing*, 31(4), 235–258. https://doi.org/10.1108/IJBM-10-2012-0101
- Sekaran, U., & Bougie, R. (2016). Research methods for business: A Skill Building Approach. *Chichester, West Sussex: John Willey & Sons.* https://b-ok.asia/book/3361105/8c0975
- Sondakh, C. (2014). Kualitas Layanan, Citra Merek dan Pengaruhnya Terhadap Kepuasan Nasabah dan Loyalitas Nasabah Tabungan (Studi pada Nasabah Taplus BNI Cabang Manado). *Riset Bisnis Dan Manajemen*, 3(1), 19–32.
- Sriyani, N. (2019). Effect Of Brand Equity And Marketing Mix On Customer Satisfaction And Impact On Customer Loyalty. *EAJ (ECONOMICS AND ACCOUNTING JOURNAL)*, 2(3), 206. https://doi.org/10.32493/eaj.v2i3. y2019.p206-214
- Subagiyo, R. (2017). Metode Penelitian Ekonomi Islam. Jakarta: Alim's Publishing.
- Subagiyo, R., & Adlan, M. A. (2018). Analisis dampak brand loyalty, brand awareness, perceived quality dan brand association Terhadap customer value pada mahasiswa Fakultas Ekonomi dan Bisnis Islam IAIN Tulungagung. *An-Nisbah: Jurnal Ekonomi Syariah*, 4(2), 200–224. https://doi.org/DOI: 10.21274/an.2018.4.2.191-214
- Sudarsono, H., Nugrohowati, R. N. I., & Tumewang, Y. K. (2021). The Effect of Zakat Institution System and Government Support on Intention to Pay Zakat: Knowledge as A Moderating Variable. *Equilibrium: Jurnal Ekonomi Syariah*, 9(2), 253–274. https://doi.org/10.21043/equilibrium.v9i2.11605
- Sugiyono. (2015). Metode Penelitian Kombinasi (Mixed Methods). *Bandung: Alfabeta*.
- Suliyanto. (2013). Pengaruh Nilai Pelanggan Dan Kepuasan Pelanggan Terhadap Loyalitas Pelanggan: Switching Cost Sebagai Variabel Moderasi. *Jurnal Ekonomi Dan Bisnis*, 12(1), 11–18. http://jurnal.pnj.ac.id/index.php/ekbis/article/view/648/pdf\_43

- Sunaryo. (2013). Relationship Service Quality to Muslim Customer Loyalty in Islamic Banking: Satisfaction as Mediator. *Asia Pacific Management and Business Application*, 2(1), 72–83. https://doi.org/10.21776/ub.apmba.2013.002.01.5
- Tjiptono, F. (2014). Pemasaran Jasa: Prinsip, Penerapan, Dan Penelitian. *Yogyakarta: CV. Andi Offset*. https://doi.org/10.1177/0300985809357753
- Tran, P. K. T., Nguyen, V. K., & Tran, V. T. (2020). Brand equity and customer satisfaction: a comparative analysis of international and domestic tourists in Vietnam. *Journal of Product and Brand Management*. https://doi.org/10.1108/JPBM-08-2019-2540
- Triono, B. S., Penawan, A., & Haryanto, A. T. (2020). Pengaruh Kualitas Produk Dan Nilai Nasabah Terhadap Kepuasan Dan Loyalitas Nasabah Kredit Pada PD. BPR Bank Daerah Sukoharjo. *ProBank*, *5*(1), 45–54. https://doi.org/10.36587/probank.v5i1.567
- Winanda, A., Fadhila Rahma, T. I., & Syahriza, R. (2021). Pengaruh Brand Equity Terhadap Loyalitas Nasabah Menabung Tabungan Marhamah Mudharabah Pada PT. Bank Sumut Syariah Kantor Cabang Pembantu Stabat. *Jurnal Ilmiah Mahasiswa Ekonomi Dan Bisnis Islam*, 2(2), 94–104. https://doi.org/10.22373/jimebis.v2i2.190
- Yulia. (2019). Wawancara Penelitian Pendahuluan. In Surabaya.
- Zameer, H., Wang, Y., Yasmeen, H., & Ahmed, W. (2019). Modeling the role of service quality, customer satisfaction and customer loyalty in building service brand equity. *International Journal of Asian Business and Information Management*, 10(2). https://doi.org/10.4018/IJABIM.2019040103
- Zietsman, M. L., Mostert, P., & Svensson, G. (2019). Perceived price and service quality as mediators between price fairness and perceived value in business banking relationships: A micro-enterprise perspective. *International Journal of Bank Marketing*, *37*(1), 2–19. https://doi.org/10.1108/IJBM-07-2017-0144

